Version 3.0 Last updated: July 2024







Logo UX Package design Notes

1. **Hello!**

Welcome to our Implementation Requirements.

In this document, you'll learn the requirements and guidelines for packaging and placing boot screens and apps on KaiOS devices. You'll also find template files and designs.

By respecting these guidelines, you help us protect our brand identity and fulfill the agreements we have with all partners that are part of the Kai ecosystem.

Thank you for your cooperation.





Get started

Logo UX Package design Notes

2. Our brand on a page

Our brand idea Unleash unexpected potential.

The internal guiding principle that informs everything we do.

Our brand purpose We exist to empower people around the world through technology.

This is why we get out of bed every morning.

Our tagline Enable Tomorrow

This is what KaiOS is about. We enable others, and we do this so that we can build a better **tomorrow**, together.



Our brand positioning

Re-imagine what's possible by enabling personal, business, and social transformations.

KaiOS is an enabler; we empower others to transform themselves and achieve more than they expected possible.



- **1.** Brand logo
- 2. Logo lockup
- 3. What to do
- 4. What not to do
- **5.** Enabled by KaiOS badge





Logo

UX Package design

Notes

1. Brand logo

The brand logo is designed to give prominence to the KaiOS brand. It features a sharp central design element that expresses our commitment to advanced technologies and a determination to take on challenges.

Kai Purple (267C) 100% RGB: 111 2 181 CMYK: 75 100 0 0 Hex: #6f02b5

Kai Purple (267C) 50% RGB: 111 2 181 CMYK: 75 100 0 0 Hex: #6f02b5 **Light Purple (528C)** RGB: 175 132 212 CMYK: 33 47 0 0

Hex: #af8ed8





Logo

UX Package design

Notes

2. Logo lockup

The logo lockup is the term used when the logo is used together with the tagline. It expresses the main idea that KaiOS stands for.

Aside from exceptional situations, the logo lockup should be used **as the first choice logo**.

Kai Purple (267C) 100% RGB: 111 2 181 CMYK: 75 100 0 0 Hex: #6f02b5

Kai Purple (267C) 50% RGB: 111 2 181 CMYK: 75 100 0 0 Hex: #6f02b5 **Light Purple (528C)** RGB: 175 132 212

CMYK: 33 47 0 0

Hex: #af8ed8





Get started

Logo

UX Package design

Notes


What to do 3.

Use white on purple, or purple on white.

If necessary, you can also use the logo in black or white.

Make it readable.

Use a minimum size of **80px for digital** and 20mm for print. Isolate the logo from competing visual elements by adding clear space.





Print 20mm/ 0.8in





Digital 80px

Use the tagline.

Whenever possible, use the logo and the tagline together (see Logo lockup).



Logo

UX Package design 4.


Notes

What not to do

Please, be mindful of our logo. Respect the guidelines and avoid mis-usage.



Don't use the logo in any colors other than purple, black, and white.



Don't resize the logo or logo lockup without keeping the original proportions.



Don't apply special effects, such as drop shadow, to the logo or logo lockup.



Don't invert the order of the tagline and the logo.





Don't use two colors on the logo.



Don't change the logo or logo lockup placement.



Don't rotate the logo or logo lockup.



Don't use a background image with elements that interfere with the logo or logo lockup design.



Don't use a background color with low contrast with the logo or logo lockup.



Don't force the logo or logo lockup into a complicated shape.




Don't place an image into the logo or logo lockup.



Don't use the logo lockup with any colors other than purple, black, and white..



Don't change the sizing ratio of the logo or tagline.



Don't move the horizontal tagline from the logo.



Don't use two lines for the tagline.

Logo

UX Package design

Notes

5. Enabled by KaiOS badge

The *Enabled by KaiOS* badge follows the same rules as the KaiOS logo and other emblems.

Colors

Minimum size



Clear space





Incorrect usages



Don't change badge color.



Don't remove or rearrange badge elements.



Don't apply it illegibly.



Digital 80px



1. Carousel apps placement

2. 512MB/4GB device

- a. Apps placement (carrier products)
- b. Apps placement (open market products)
- c. Apps placement (landscape products)
- d. Grouped Kai game/utility apps
- e. Preload applications

3. 256MB/512MB device

- a. Apps placement (carrier products)
- b. Apps placement (open market products)
- c. Apps placement (landscape products)

4. Browser setup & bookmarks

5. Physical keys

a. D-pad, LSK, and RSK navigation on home screen

6. Startup screen

- a. Placement for one partner logo
- b. Placement for two partner logos
- c. Placement for three partner logos

7. Shutdown screen

- a. KaiOS version
- b. Partner's custom version





Logo

UX

Package design

Notes

1. Carousel apps placement


Requirements

- The five default apps are KaiStore, Facebook, YouTube, Google Maps and Google Search. If they are preloaded, they shall be in carousel.
- Five apps option by default.
- KaiOS may, at its own discretion, preload one to two additional apps.
- Partners may propose to preload one to two additional apps in the carousel with a preload fee.

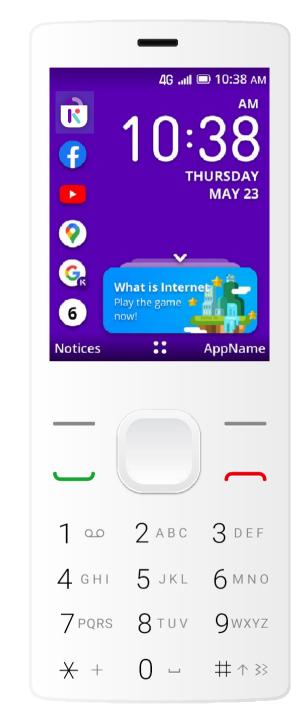
I F G	10:	
	opular Merch ccept payments vi allets and manage fectively.	a mobile
		_
1 00	2 авс	3 de
4 сні	5 јкі	6 м м
7 pqrs	8 T U V	9wx

Carousel with 5 apps (default)









Carousel with 6 apps



Carousel with 7 apps (maximum)

Logo

UX

Package design

Notes

1. Carousel replacement logic¹

		(1 , 3)	
	1	Α	F
1	2	2	E
2	3	В	C
3	4	4	C
4	5	5	E
5	6	6	e
	7	7	Ć

Five apps option by default.


KaiOS may, at its own discretion, preload one to two additional apps.

Partners may propose to preload one to two additional apps in the carousel with a preload fee. If the partner chooses <u>not</u> to preload *any* of the *five* default apps, the partner is required to fill up the exact spots of the missing default apps with the replacement apps in the above order.

1/2/


kalos enable tomorrow

¹For all the rules, KaiOS reserves the right to final placement and interpretation for the content. ²Replacement list is provisional, and KaiOS reserves the right to final replacement rule.



If the partner chooses <u>not</u> to preload *all five* default apps, the partner is required to fill up the carousel based on the Replacement List (right).

Default Apps List



Logo

UX

Package design

Notes

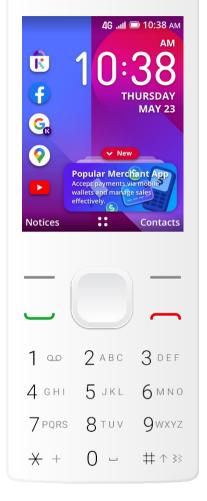
512MB/4GB device

2a. Apps placement

(carrier products)

Requirements¹

- All the apps in the apps menu shown in this page shall be preloaded (except Kai Voice Assistant²).
- All apps in the carousel will also be in the apps menu.
- Underlined apps have a fixed position. Partners are not allowed to move their positions.
- Partners' apps will be placed at the bottom of apps menu.
- All apps cannot be uninstalled (except Facebook).
- If any of the apps is unavailable, all the non-underlined apps behind it should move ahead one spot altogether.
- KaiOS is not liable if a preloaded third-party app ceases to be supported by the developer or if it does not work properly.



Home Screen	Ар
<u>KaiStore</u>	Kai
<u>Facebook</u>	Co
YouTube	Cal
Google Maps	Inte
Google Search	Ne
	Kai
	<u>Car</u>
	Me

reserves the right of final interpretation for the content hereinabove. ²Only available on KaiOS 2.5.4, 3.0+, and 4.0. Subject to fee. ³Only available on KaiOS 2.5.4, 3.0+, and 4.0. ⁴Only available on KaiOS 2.5.



	-	
A	∎ nam ⁴ g pp Nam	∎ 10:38 ам ⊖
R	<u>.</u>	C.
\bigotimes		
(y)		•
	SELECT	Options
		_
1 🚥	2 авс	3 DEF
4 сні	5 JKL	6 м м о
7 pqrs	8 T U V	9wxyz
★ +	0 -	$\ddagger \uparrow \$$

Apps menu page 1	
<u>KaiStore</u>	
Contacts	
Call Log	
Internet	
News	
KaiWeather	
<u>Carrier (grouped apps)</u>	
Messages	
Camera	

4G .111 🔲	10:38 ам
Name	
*	
> •	U III
ELECT	Options
	—
	\frown
2 авс	3 DEF
J JKL	6 м N O
8 TUV	9wxyz
	X ELECT 2 ABC

Apps menu page 2

MyMoBIII (DFP)

Gallery

Clock

Music

Settings

Calendar

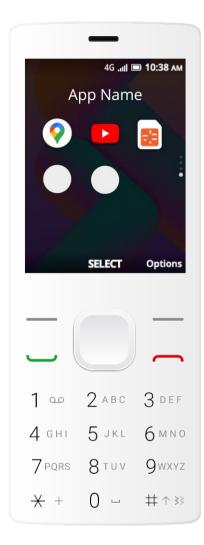
E-mail

Games (grouped apps)

Utilities (grouped apps)

	—	
	4G .111 🔳	0 10:38 ам
A	op Name	e
.0		•
Y	F	GK
	SELECT	Options
(—
1 00	2 авс	3 DEF
4 сні	5 JKL	6 м N O
7 pqrs	8 TUV	9wxyz
★ +	0 -	# ↑ >>

Apps menu page 3 Video Notes QR reader³ FM Radio File Manager Memory Cleaner⁴ Kai Voice Assistant² Facebook Google Search



Apps menu page 4 Google Maps YouTube SIM Tool Kit (STK) Partners' app Partners' app

¹For exceptions on specific apps or specific markets, please contact KaiOS Support & Product team to get final approval. KaiOS

Logo

UX

Package design

Notes

512MB/4GB device

2b. Apps placement

(open market products)

Requirements¹

- All the apps in the apps menu shown in this page shall be preloaded (except Kai Voice Assistant²).
- All apps in the carousel will also be in the apps menu.
- Underlined apps have a fixed position. Partners are not allowed to move their positions.
- Partners' apps will be placed at the bottom of apps menu.
- All apps cannot be uninstalled (except Facebook).
- The Carrier folder will only be visible when user inserts a partner operator SIM card.
- If any of the apps is unavailable, all the nonunderlined apps behind it should move ahead one spot altogether.
- KaiOS is not liable if a preloaded third-party app ceases to be supported by the developer or if it does not work properly.

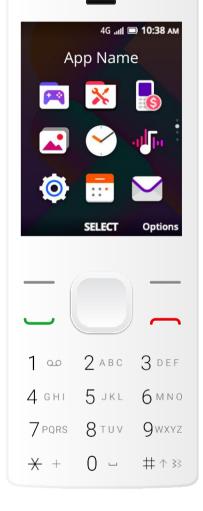
	_	
	10: TH V New Opular Mercl Ccept payments vi allets and manager frectively.	AURSDAY MAY 23
Notices	::	Contacts
1 00	2 авс	3 DEF
4 сні	5 јкі	6 м м о
7 pqrs	8 T U V	9wxyz
★ +	0 -	#↑33

Home Screen	Apps menu page 1
<u>KaiStore</u>	<u>KaiStore</u>
Facebook	Contacts
YouTube	Call Log
Google Maps	Internet
Google Search	News
	KaiWeather
	<u>Carrier (grouped apps)</u>
	Messages
	Camera

reserves the right of final interpretation for the content hereinabove. ²Only available on KaiOS 2.5.4, 3.0+, and 4.0. Subject to fee. ³Only available on KaiOS 2.5.4, 3.0+, and 4.0. ⁴Only available on KaiOS 2.5.



•	_	
	o Name	
1 - 2	2авс	3 def
4 сні Ц	JKL	6 м м о
7 pqrs {	8 ти v	9wxyz
★ +	0 -	#↑ >>



Apps menu page 2

MyMoBIII (DFP)

Gallery

Clock

Music

Settings

Calendar

E-mail

Games (grouped apps)

Utilities (grouped apps)

	—	
	4G .all 🗖	10:38 ам
A	op Name	2
.0	-	• •
Y	F	GR
	SELECT	Options
(
1 00	2 авс	3 DEF
4 сні	5 JKL	6 м м о
7 pqrs	8 T U V	9wxyz
X +	0 -	$\ddagger \uparrow $

Apps menu page 3 Video Notes QR reader³ FM Radio File Manager Memory Cleaner⁴ Kai Voice Assistant² Facebook Google Search

4G 10:38 A App Name SELECT Option 2 авс 3 DEF 00 6 м н о 4 GHI 5 JKL 7 PQRS 8 TUV 9wxyz 0 -+ +**‡** ↑ 33

Apps menu page 4 Google Maps YouTube SIM Tool Kit (STK) Partners' app Partners' app

¹For exceptions on specific apps or specific markets, please contact KaiOS Support & Product team to get final approval. KaiOS

Logo

UX

Package design

Notes

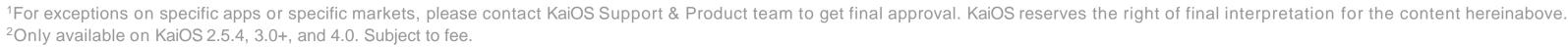
512MB/4GB device

2c. Apps placement

(carrier products)

Requirements¹

- All the apps in the apps menu shown in this page shall be preloaded (except Kai Voice Assistant²).
- All apps in the carousel will also be in the apps menu.
- Underlined apps have a fixed position. Partners are not allowed to move their positions.
- Partners' apps will be placed at the bottom of apps menu.
- All apps cannot be uninstalled (except Facebook).
- If any of the apps is unavailable, all the nonunderlined apps behind it should move ahead one spot altogether.
- KaiOS is not liable if a preloaded third-party app ceases to be supported by the developer or if it does not work properly.





Home Screen KaiStore Facebook YouTube Google Maps Google Search



			Ap	op I	Van		il 🗆 1	0:38	AM
					く -	1			
	×				ЕСТ			Optio	ons
				6					
	J						Ļ	_	
Q	J	E	R	T	Y	U	L 	0	Р
Q	W S	E	R	TG	У Н	UJ	Г К	0 L	P

			Ap	op N	Van		ıl 🗩 1	0:38	АМ
			6		. I	Į.	C		
		·	+	×					
				SEL	ECT		(Optio	ns
	<u>.</u>	_		-				_	
	J	ر					L	ب	
				-	Y	U	1	0	Ρ
Q	W	E	R	Т	<u> </u>	للتتا			
Q A	W S	E D	R F	G	H	J	К	L	
-	S	_	-		-	J N	K	L @	۲ ۲

		٨٣		Jan		ul 🗩 1	0:38	AM
		Αŀ	лр і	Nal	ne			
	/			-		2	8	
	~							
*	-	l		4				
			SEL	ECT		(Optio	ns
	_							
L	_					L	_	
W	E	R	Т	Υ	U	1	0	Ρ
S	D	F	G	Н	J	К	L	Ø
	Х	С	V	В	N	М	@	Ļ
		W E		Image: set of the set	Image: select Image: select Image: select	App Name	App Name	Image: select selec

Apps menu page 1
<u>KaiStore</u>
Contacts
Call Log
KaiWeather
Internet
News
Messages
Camera

Apps menu page 2	
Gallery	
Clock	
Music	
Settings	
Calendar	
Calculator	
E-mail	
Video	

Apps menu page 3
Notes
FM Radio
File Manager
2048
Birdy
SIM Tool Kit (STK)
Kai Voice Assistant ²
Partners' app
Partners' app (will be in Apps menu page 4)

512MB/4GB device

Get started

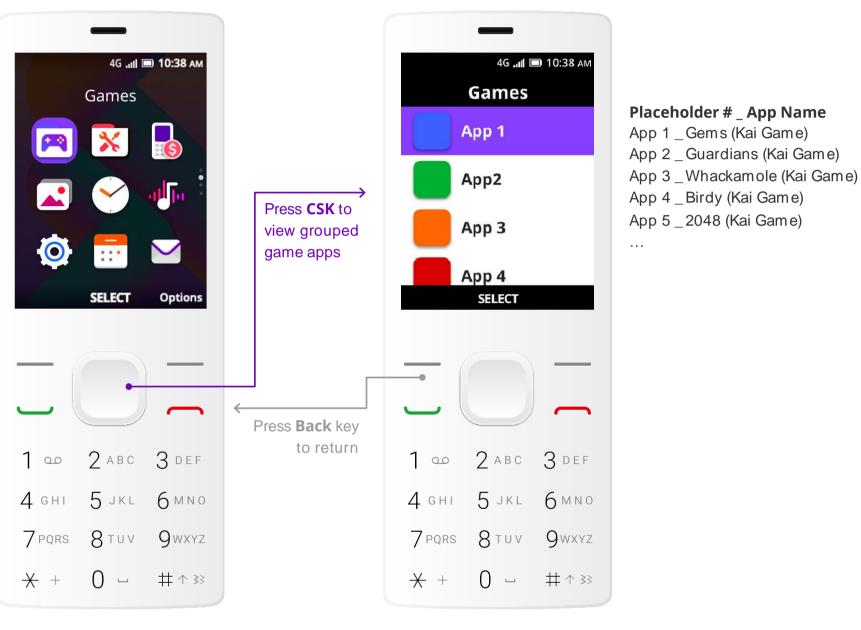
Logo

UX

Package design

Notes

2d. Grouped Kai game apps¹



Apps menu page 2



¹For exceptions on specific apps or specific markets, please contact KaiOS Support & Product team to get final approval. KaiOS reserves the right of final interpretation for the content hereinabove.



Games apps list

512MB/4GB device

Get started

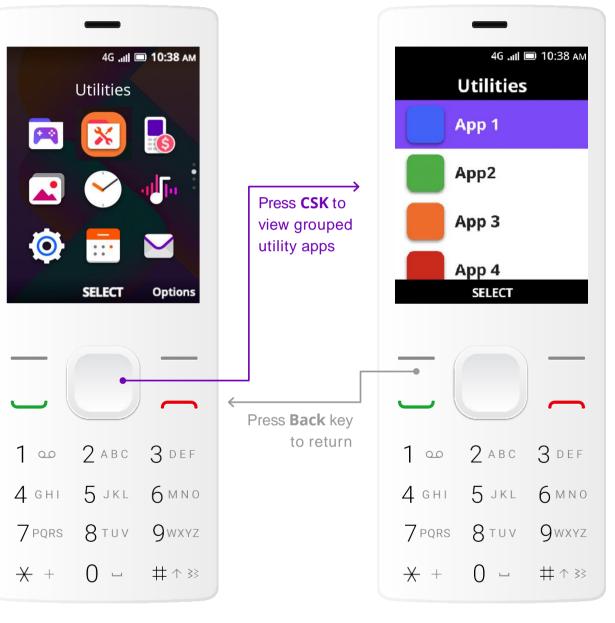
Logo

UX

Package design

Notes

2d. Grouped Kai utility apps¹



Apps menu page 2



¹For exceptions on specific apps or specific markets, please contact KaiOS Support & Product team to get final approval. KaiOS reserves the right of final interpretation for the content hereinabove.



Utilities apps list



Placeholder # _ App Name

App 1 _ Calculator

App 2 _ To-Do App 3 _ Recorder

...

Logo

UX

Package design

Notes

512MB/4GB device 2e. Preload applications

The following list of Preload Applications may be changed by KaiOS upon written notice to partners (email to suffice), except when adding a Preload Application that requires separate terms and conditions for use. In this case, partner's prior written consent is required.

Subject to applicable requirements detailed herein, the Parties shall document in writing the final placement of all the Preload Applications for each Device no later than when the overall technical implementation of KaiOS Platform and the Device is finalized, so called the "Technical Approval".

Preload Kai Native Applications

loaded:

- Browser
- Calculator
- Calendar
- Camera
- Clock
- Contacts
- FM Radio

Kai Games Applications

KaiOS may, at its own discretion, select some games Preload Kai Native Applications (the "Kai Games Applications") from the below list to be pre-loaded:

- 2048
- Birdy
- Crazy Eggs



¹For exceptions on specific apps or specific markets, please contact KaiOS Support & Product team to get final approval. KaiOS reserves the right of final interpretation for the content hereinabove. 2 Only available on KaiOS 2.5.4, 3.0+, and 4.0. ³Only available on KaiOS 2.5. ⁴Only available on KaiOS 2.5.4, 3.0+, and 4.0. Subject to fee.

KaiOS may, at its own discretion, select the Preload Kai Native Applications from the below list to be pre-

- Gallery
- Launcher
- Messaging
- Music
- Phone/Dialer
- Settings
- Notes

- Audio Recorder
- Unit Converter
- File Manager
- Call Log
- Store
- Event Logger
- Kai Weather

- Kai News
- QR Reader²
- Memory Cleaner³
- Kai Voice Assistant⁴
- Life
- Kai Games Applications
- Cards Manager

- Drawsum
- Gems
- Guardians

- Ice Breaker
- Plan.ET
- Sokoban

- Stack Building
- Whackamole
- Bubbleshooter

Logo

UX

Package design

Notes

512MB/4GB device

2e. Preload applications (cont'd)

Preload 3rd Party Application: Horoscope

The Horoscope application means one of the following applications, at Kai own discretion, and shall be preloaded to be placed in the Apps Menu:

- Either AirFind application; or
- Oussa application; or
- Preload Kai Native Application

Preload 3rd Party Application: Facebook

loaded:

• Facebook Application for KaiOS

(Optional) Preload 3rd Party Application: Google

decide to preload or not:

- Google Search Application, and
- · Google Maps, and
- YouTube Application, and



Subject to the terms of Exhibit I.2, Facebook Applications means the following applications and shall be pre-

Subject to the terms of Exhibit I.1, Google Applications means the following applications and partner can

• One other Google application that Kai may notify partner about during the Term

Logo

UX

Package design

Notes

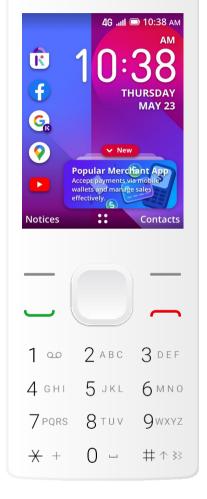
256MB/512MB device

3a. Apps placement

(carrier products)

Requirements¹

- All the apps in the apps menu shown in this page shall be preloaded (except Kai Voice Assistant²).
- All apps in the carousel will also be in the apps menu.
- Underlined apps have a fixed position. Partners are not allowed to move their positions.
- Partners' apps will be placed at the bottom of apps menu.
- All apps cannot be uninstalled (except Facebook).
- If any of the apps is unavailable, all the nonunderlined apps behind it should move ahead one spot altogether.
- KaiOS is not liable if a preloaded third-party app ceases to be supported by the developer or if it does not work properly.



Home Screen	A
<u>KaiStore</u>	k
Facebook	C
YouTube	C
Google Maps	<u> </u>
Google Search	<u> </u>
	k
	<u>(</u>
	Ν

²Only available on KaiOS 2.5.4, 3.0+, and 4.0. Subject to fee. ³Only available on KaiOS 2.5.



	4G .ull (🗩 10:38 ам
A	pp Nam	e
R	ė	1
\bigotimes		
(次)		•
	SELECT	Options
(
		<u> </u>
(1 ••	2 авс	3 DEF
	2 авс 5 јкl	-
4 сні		6 м н о
4 сні	5 јкі 8 тиv	6 м н о

	—	
	4G .111 🔳	10:38 ам
Ap	op Name	9
	$\mathbf{>}$	
- all for	Ø	+ × -
	~	
	SELECT	Options
1	2 АВС	3 D E F
	2 АВС 5 JKL	-
4 сні		<u>6</u> ммо

	4G .ull 🗉	🗊 10:38 ам
A	pp Nam	е
	†	J
Ŧ	G	?
	SELECT	Options
(_
— (1 ••	2 авс	1 1 1 1 1 1 1 1 1 1
	2 авс 5 јкl	-
4 сні		6 м N O

	4G .111	🗊 10:38 ам
A	pp Nam	e
Ζ.	SELECT	Options
1	2 авс	3 DEF
4 сні	5 јкі	6 м м о
7 pqrs	8 TUV	9wxyz
+ +	0 -	#↑≫

Apps menu page 1 KaiStore Contacts Call Log <u>Internet</u> News KaiWeather Carrier (grouped apps) Messages Camera

Apps menu page 2 Gallery Clock Calendar Music Settings Calculator Video To Do FM Radio

Apps menu page 3 File Manager Memory Cleaner³ Kai Voice Assistant² Facebook Google Search Google Maps YouTube SIM Tool Kit (STK) Partners' app

Apps menu page 4 Partners' app

¹For exceptions on specific apps or specific markets, please contact KaiOS Support & Product team to get final approval. KaiOS reserves the right of final interpretation for the content hereinabove.

Logo

UX

Package design

Notes

256MB/512MB device

3b. Apps placement

(open market products)

Requirements¹

- All the apps in the apps menu shown in this page shall be preloaded (except Kai Voice Assistant²).
- All apps in the carousel will also be in the apps menu.
- Underlined apps have a fixed position. Partners are not allowed to move their positions.
- Partners' apps will be placed at the bottom of apps menu.
- All apps cannot be uninstalled (except Facebook).
- The Carrier folder will only be visible when the user inserts a partner operator SIM card.
- If any of the apps is unavailable, all the nonunderlined apps behind it should move ahead one spot altogether.
- KaiOS is not liable if a preloaded third-party app ceases to be supported by the developer or if it does not work properly.

	10:	AURSDAY MAY 23
1 00	2 авс	3 DEF
4 сні	5 JKL	6 м н о
7 pors	8 TU V	9wxyz
★ +	0 -	#↑33

Home Screen	A
<u>KaiStore</u>	Ka
Facebook	C
YouTube	Cá
Google Maps	In
Google Search	N
	Ka
	Ca
	M

¹For exceptions on specific apps or specific markets, please contact KaiOS Support & Product team to get final approval. KaiOS reserves the right of final interpretation for the content hereinabove.
 ²Only available on KaiOS 2.5.4, 3.0+, and 4.0. Subject to fee.
 ³Only available on KaiOS 2.5.

Music

Video

To Do

FMRadio

Settings

Calculator



	—	
	4G .nil 🛛	🗊 10:38 ам
A	pp Nam	е
R	ė	12
\bigotimes		
(y)		•
	SELECT	Options
		_
 (2 авс	3 DEF
	2 авс 5 јкі	-
4 сні		6 м н о
4 сні	5 jkl 8 tuv	6 м н о

5

		\checkmark	. 🗎
		SELECT	Options
	—		
			<u> </u>
	1 00	2 авс	3 DEF
	4 сні	5 JKL	6 м м о
	7 pqrs	8 T U V	9wxy
	★ +	0 -	#↑3
ŀ	Apps me	nu page	2
C	Gallery		
C	Clock		
(Calendar		

4G 10:38 AM

App Name

	4G .111 🗉	🗊 10:38 ам
A	op Nam	e
	1	!
f	GR	?
	SELECT	Options
(
 (1 ••	2 авс	S DEF
	2 авс 5 jkl	
4 сні		6 м N O

	—	
	4G .nl	10:38 ам
A	pp Nam	e
Citize.		•
6 36		
	SELECT	Options
(—
1 00	2 авс	3 DEF
4 сні	5 јкі	6 м м о
7 pqrs	8 T U V	9wxyz
\ +	0 -	# ↑ >>

Apps menu page 1 <u>KaiStore</u> Contacts Call Log <u>Internet</u> <u>News</u> KaiWeather <u>Carrier (grouped apps)</u> Messages Camera Apps menu page 3
File Manager
Memory Cleaner³
Kai Voice Assistant²
Facebook
Google Search
Google Maps
YouTube
SIM Tool Kit (STK)
Partners' app

Apps menu page 4 Partners' app

Logo

UX

Package design

Notes

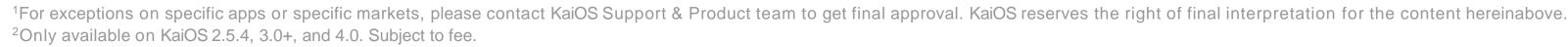
256MB/512MB device

3c. Apps placement

(landscape products)

Requirements¹

- All the apps in the apps menu shown in this page shall be preloaded (except Kai Voice Assistant²).
- All apps in the carousel will also be in the apps menu.
- Underlined apps have a fixed position. Partners are not allowed to move their positions.
- Partners' apps will be placed at the bottom of apps menu.
- All apps cannot be uninstalled (except Facebook).
- If any of the apps is unavailable, all the nonunderlined apps behind it should move ahead one spot altogether.
- KaiOS is not liable if a preloaded third-party app ceases to be supported by the developer or if it does not work properly.





Home Screen KaiStore Facebook YouTube Google Maps Google Search



			Ap	op I	Van		il 🗆 1	0:38	AM
					く -	1			
	×				ЕСТ			Optio	ons
				6					
	J						Ļ	_	
Q	J	E	R	T	Y	U	L 	0	Р
Q	W S	E	R	TG	У Н	UJ	Г К	0 L	P

			Ap	op I	Van		ıl 🗩 1	0:38	АМ
			+	×	. JI	10	C		
		•	-	=	ECT			Optio	ns
	_	_					_		
	C				-	/			
		1.00			V	U	1	0	P
Q	W	E	R	T	_Y	<u> </u>			
Q A	W S	E D	R F	G	H	J	К	L	Ø
_	S	_		_	<u> </u>	-	K	L @	لي ل

			Ar	1 aa	Van		ul 🗩 1	0:38	AM
		/					2	0	
				SEL	ECT			Optio	ns
		,					L	ب	
	J								
Q	W	E	R	Т	Υ	U	1	0	Р
Q A	W	E	R F	T G	Y H	U J	I К	0 L	P

Apps menu page 1
<u>KaiStore</u>
Contacts
Call Log
KaiWeather
Internet
News
Messages
Camera

Apps menu page 2
Gallery
Clock
Music
Settings
Calendar
Calculator
E-mail
Video

Apps menu page 3
Notes
FM Radio
File Manager
2048
Birdy
SIM Tool Kit (STK)
Kai Voice Assistant ²
Partners' app
Partners' app (will be in Apps menu page 4)

Logo

UX

Package design

Notes

4. Browser set-up and bookmarks

Requirements

 Facebook must be present in the browser's top sites, at the 4th position.



Internet ap



			_	
			46 .ul (🗩 10:38 ам
		Sea	rch Inter	net
		Q 0	2	R 3
		f 4	5	6
		• 7	8	•
			nmendation co vill show here.	
		Return	SELECT	
p	•			
		1 00	2 авс	3 Def
		4 сні	5 jkl	6 м н о
		7 pqrs	8 T U V	9wxyz
		★ +	0 -	#↑३३

Internet top sites

Physical keys

Get started

Logo

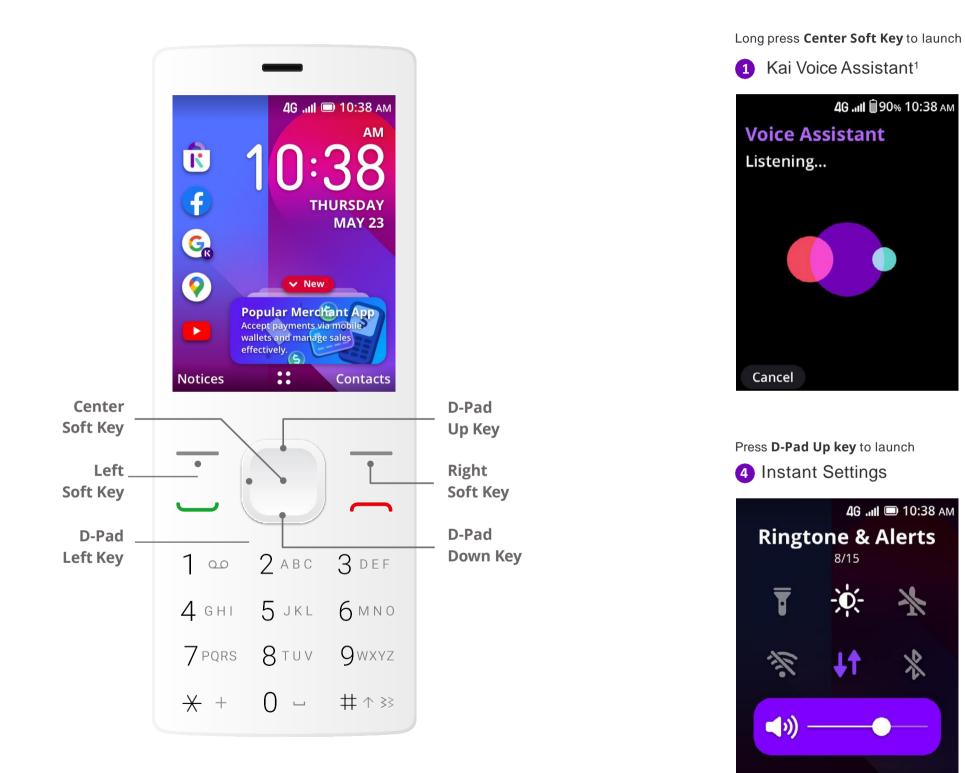
UX

Package design

Notes

5a. D-pad, LSK, and RSK navigation on home screen

VIBRATE

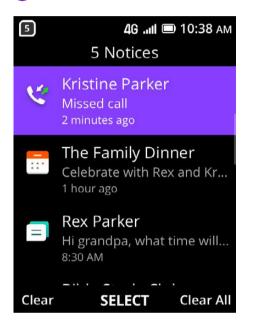





¹It is not mandatory for KaiOS to preload Kai Voice Assistant (*subject to fee). Details to be aligned between KaiOS and partners. Long press CSK may not be working if VA is not available on the devices.

Press Left Soft Key to launch

2 Notices



Press D-Pad Left key to launch



Press Right Soft Key to launch **5** App Shortcut



Press D-Pad Down key to launch 6 Cards



Logo

UX

Package design

Notes

6. Startup screen

This guide serves as a resource to partners to help configure their systems with a custom startup screen that display the brand logo on KaiOS operating system.



Asset requirements

Format	PNG
Dimension	Portrait: QVGA 240(w) x 320(h) pixels Landscape: QVGA 320(w) x 240(h) pixels
Filename	Image sequence: carrier_bootup_##.png Still image: carrier_bootup.png

Get started

Logo


UX

Package design

Notes

Startup screen — Placement for one partner logo

6a.Option 1: Enabled by KaiOS



Partner logo (Still image)



€ C C C C C C C C C C C C C C C C C C C	10:	URSDAY MAY 23
Notices	::	Contacts
1 00	2 авс	3 DEF
4 сні	5 jkl	<u>б</u> мло
7 pqrs	8 T U V	9wxyz
★ +	0 -	#↑≫

Logo


UX

Package design

Notes

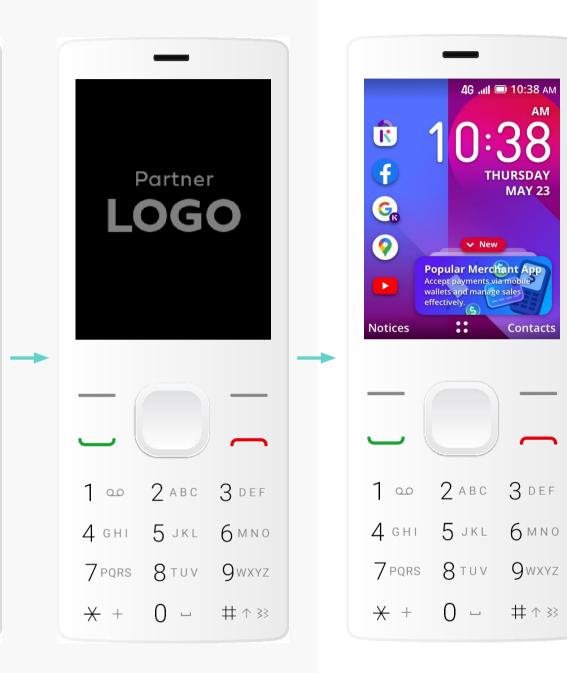
Startup screen — Placement for one partner logo

6a.Option 2: Enabled by KaiOS (standalone)



Enabled by KaiOS logo (Still image)





Partner logo (Still image)

Logo

UX


Package design


Notes

Startup screen — Placement for one partner logo

6a.Option 3: KaiOS still image


Color options for KaiOS logo:





Partner logo (Still image)







Logo


UX

Package design

Notes

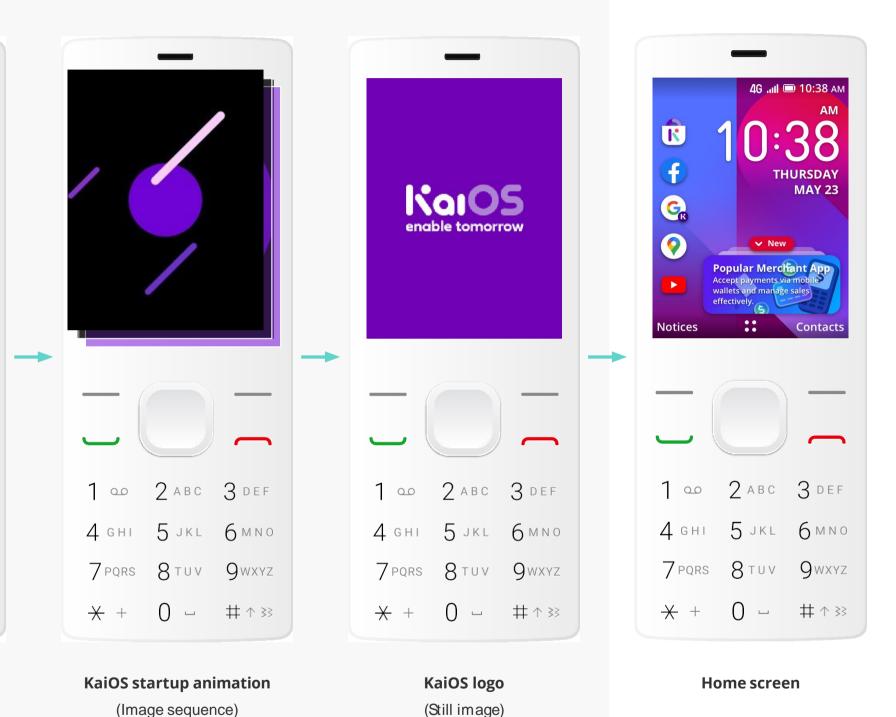
Startup screen — Placement for one partner logo

6a.**Option 4:** KaiOS animation



Partner logo (Still image)





Get started

Logo


UX

Package design

Notes

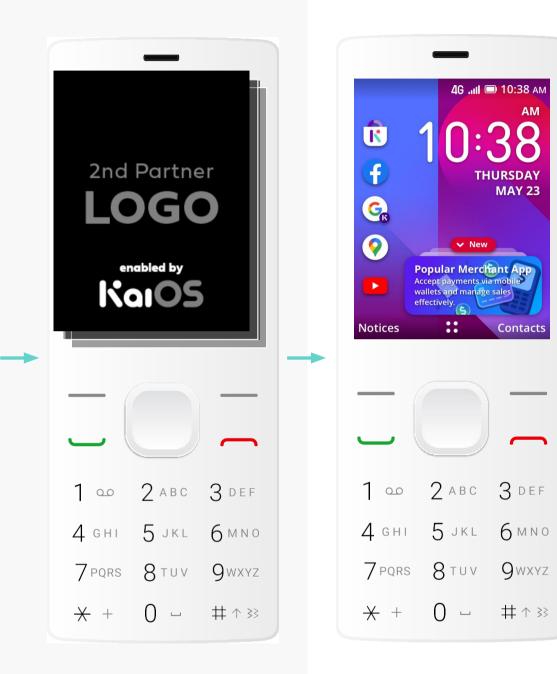
Startup screen — Placement for two partner logos

6b. Option 1: Enabled by KaiOS



1st Partner logo (Still image)





2nd **Partner logo** (Still image or image sequence)



Logo


UX

Package design

Notes

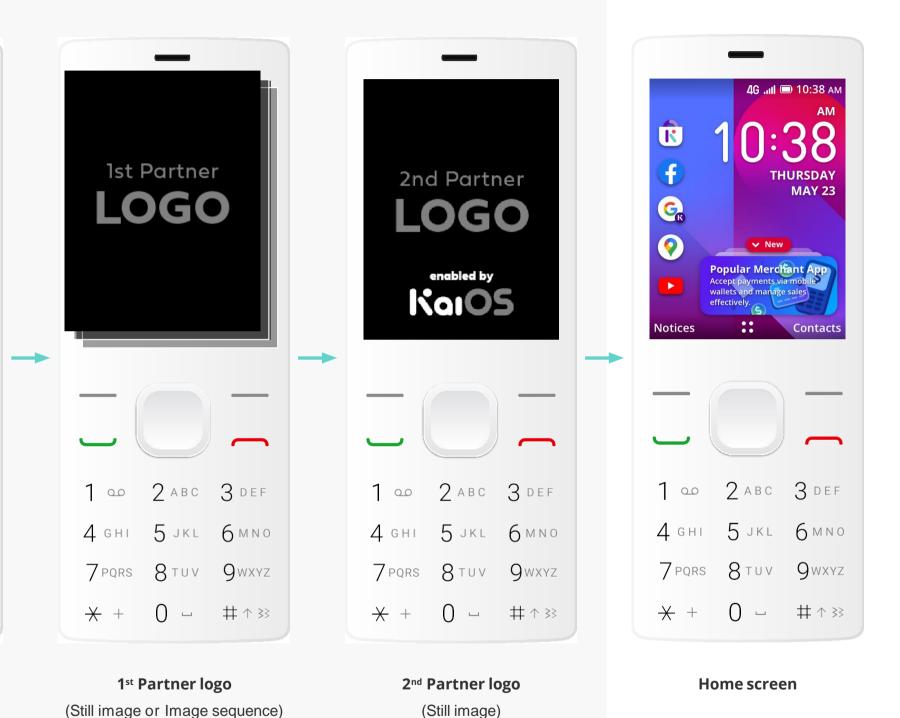
Startup screen — Placement for two partner logos

6b. Option 2: Enabled by KaiOS (standalone)



Enabled by KaiOS logo (Still image)





31

Logo

UX


Package design

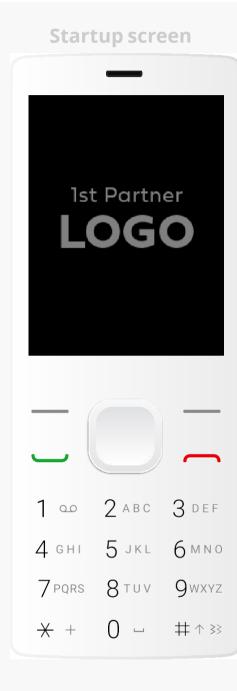
Notes

Startup screen — Placement for one partner logo

6b.Option 3: KaiOS still image

Color options for KaiOS logo:





1st Partner logo (Still image)





2nd Partner logo (Still image or Image sequence) KaiOS logo (Still image)

Startup screen — Placement for three partner logos

Get started


Logo

UX

Package design

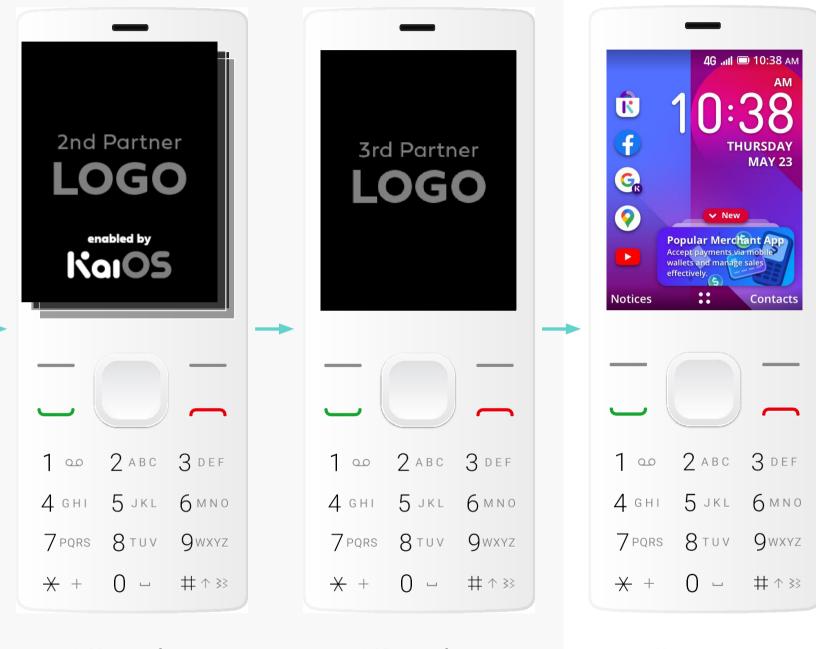
Notes

6c. Enabled by KaiOS



1st Partner logo (Still image)





2nd Partner logo (Still image or Image sequence) **3rd Partner logo** (Still image)

Logo

UX

Package design

Notes

7. Shutdown screen

This guide serves as a resource to partners to help configure their systems with a custom shutdown screen that display the brand logo on KaiOS operating system.



Asset requirements

Format	MP4 or PNG
Dimension	Portrait: QVGA 240(w) x 320(h) pixels Landscape: QVGA 320(w) x 240(h) pixels
Filename	Video: carrier_power_off.mp4 Still image: carrier_power_off.png

Shutdown screen

Get started

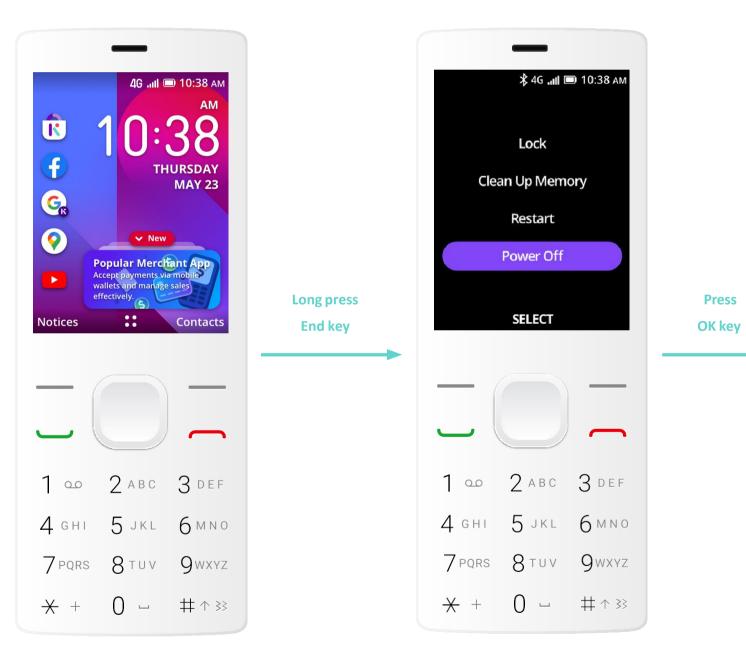
Logo

UX

Package design

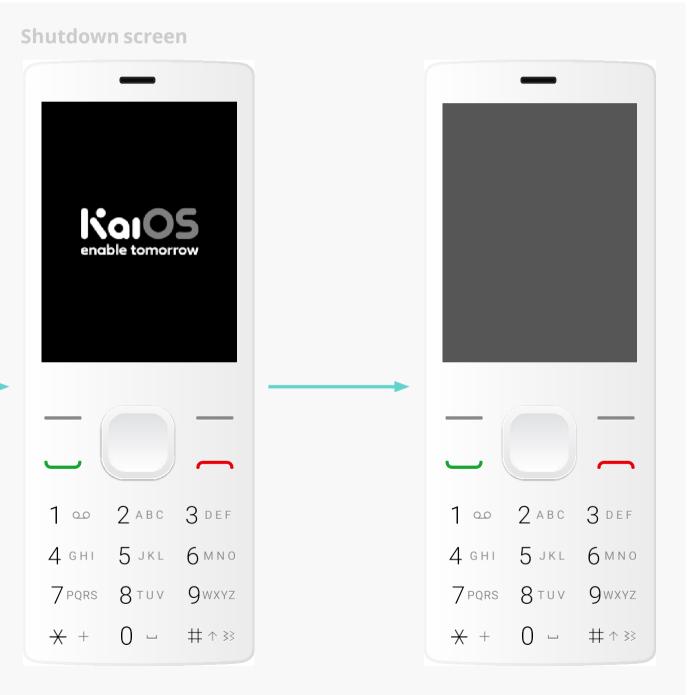
Notes

7a. Option 1: KaiOS version



kalos enable tomorrow Home screen

Power Off menu



KaiOS logo shutdown animation (Video)

Final frame of animation (Still image)

Shutdown screen

Get started

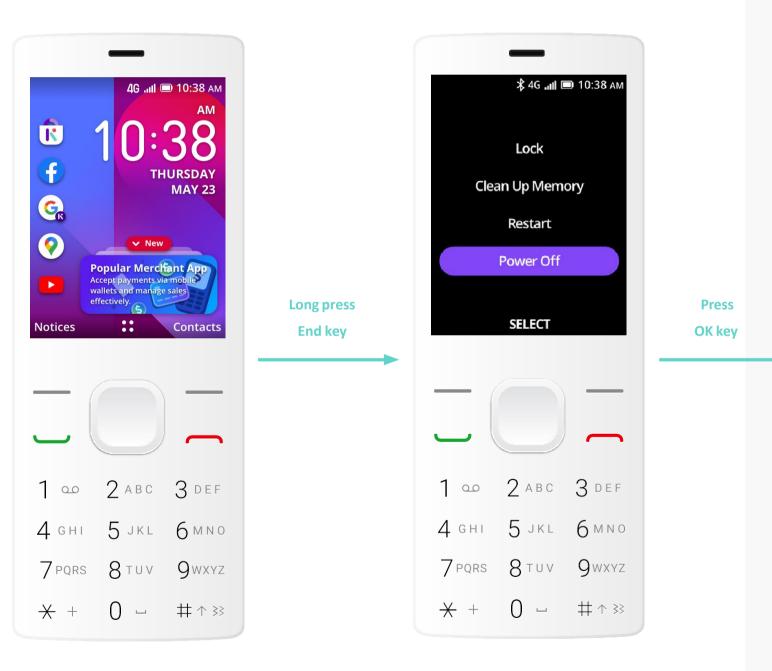
Logo

UX

Package design

Notes

7b. Option 2: Partner's custom version

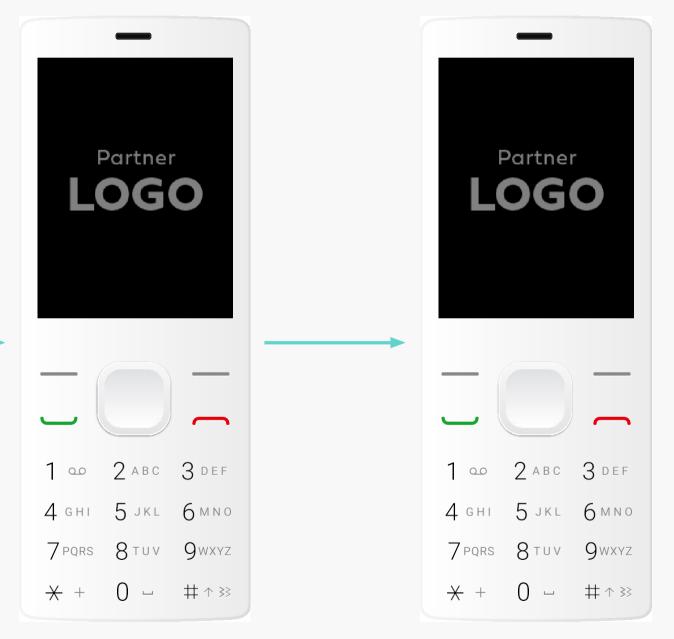


Home screen

Power Off menu



Shutdown screen



Partner's logo shutdown animation

(Video or still image)

Final frame of animation (Still image)

Package design

- **1.** Rules of product packaging
- **2.** Packaging templates
- **3.** Screen cling





Logo

UX

Package design

1.

Notes

Rules of product packaging

In order to gain approval from KaiOS, you must follow these rules: 1 2



(f) 🖪 📀 🤤 These and many other apps available on KaiOS

Enabled by KaiOS badge Display the Enabled by KaiOS badge on one or more outer sides of the packaging.

KaiStore Apps Strip

Display the KaiStore App Strip on one or more outer sides of the packaging. Text may be localised.

Submit your final packaging designs to marketing@kaiostech.com for approval by KaiOS.

Note: Reserve two weeks for this approval process in your planning.





3



KaiOS Home Screen

Show the KaiOS home screen with the column of app icons on your device's screen. Wallpaper may be customized.



Screen Cling

4

Include a screen cling adhered onto your device. The screen cling serves as an important touchpoint when your device is displayed in retail stores.

These graphics assets are available to download at kaiostech.com/partner-resources

Logo

UX

Package design

Notes

For reference only

2. Packaging templates

Over the next pages, we'll give you visual examples you can use as references for your packaging.

Please note that they are references — just that. Copying them exactly as they are will not produce good results.

We encourage you to adapt these templates, making changes as needed, including changes to the:

- positioning of the required elements
- positioning of the icons
- positioning of the text
- size of elements
- fonts in "These and many other apps available on KaiOS"

Feel free to create original designs, too. All we ask is that you respect our <u>Rules of product packaging on page 38</u>.





For reference only

Get started

Logo

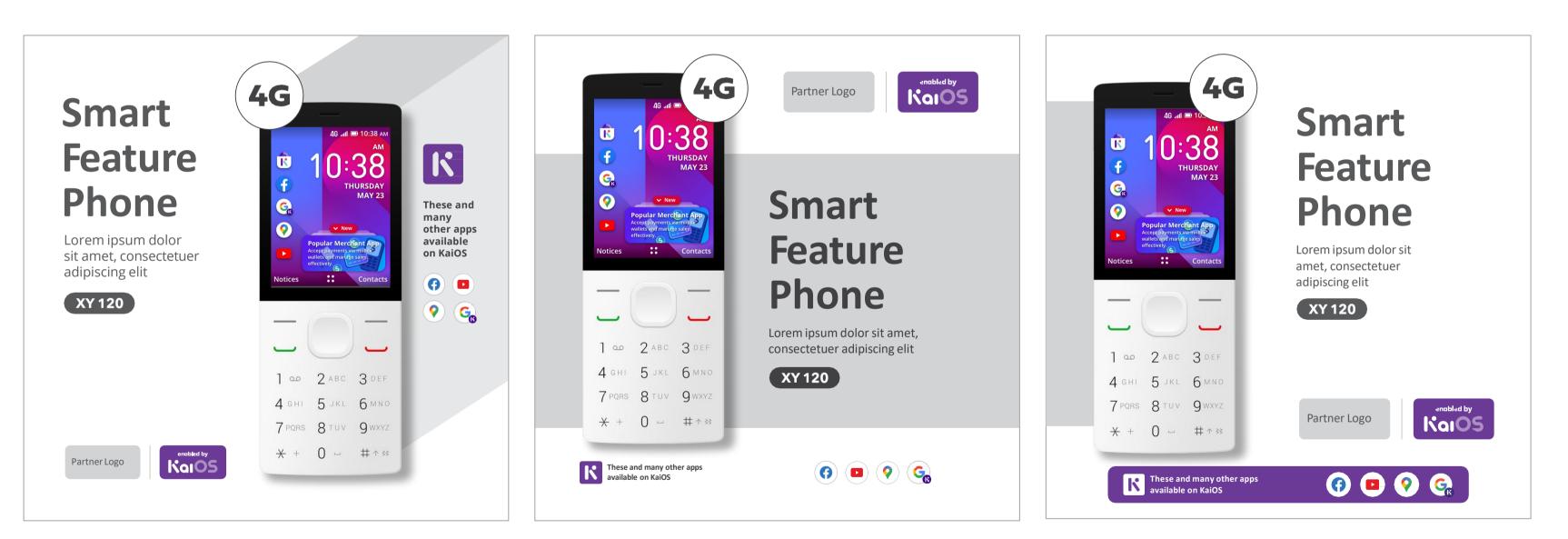
UX

Package design

Notes

2. Packaging templates

Examples of usage on the front side of the product packaging





These templates are available to download at kaiostech.com/partner-resources

For reference only

Get started

Logo

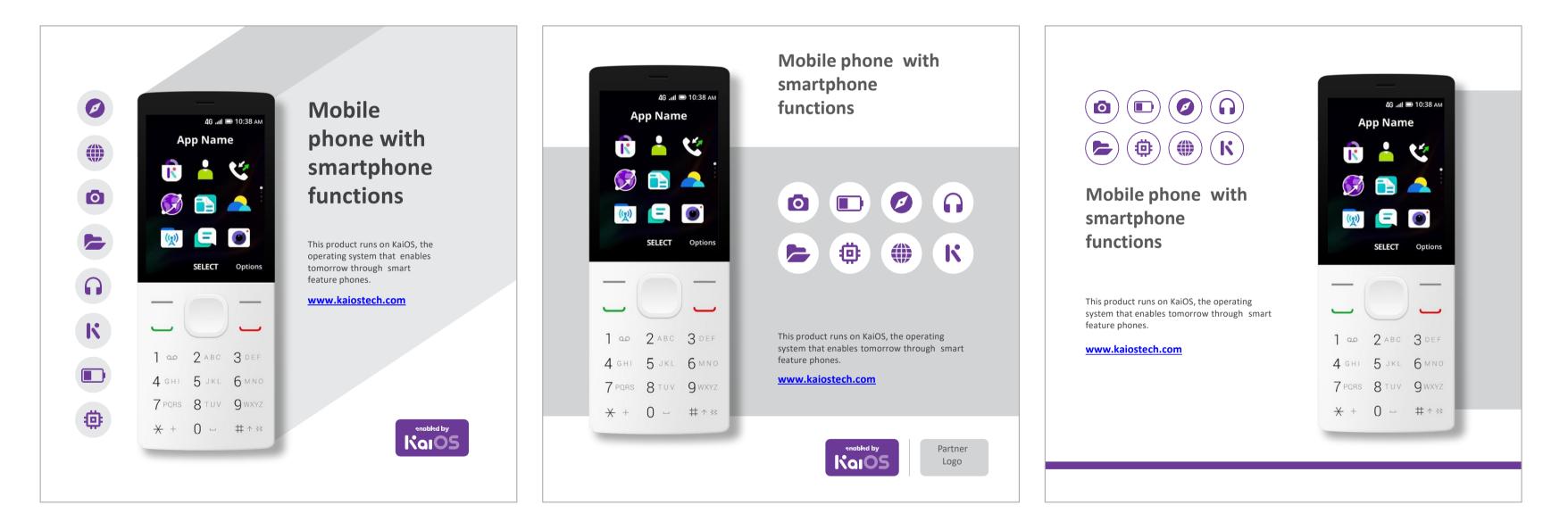
UX

Package design

Notes

2. Packaging templates

Examples of usage on the back side of the product packaging





These templates are available to download at kaiostech.com/partner-resources

Essential selling points

Get started

Logo

UX


Package design

Notes

3. Screen cling

What to display on your screen cling

We recommend you add at least two of these points onto your screen cling artwork to ensure customers can quickly understand the unique offerings of your device.



Essential apps

Facebook, YouTube, and Google Maps are highly desirable apps. Displaying these app logos will immediately set your product apart from feature phones that do not have all the same apps.

Customization

Feel free to customize the graphic templates to your needs*. For example;

- Change the screen cling's background colour to your brand's primary colour
- localize text to your market's primary language
- Adapt the Hardware Features graphics according to your device, e.g. specify how many days your battery lasts.

Other selling points



KaiOS logo Help customers identify a KaiOS smart feature phone by displaying our logo.



Do not customize the graphics specific to KaiOS Technologies, Facebook, YouTube, or Google Maps without first gaining approval from the respective companies.





 \approx

Wi-Fi+

Bluetooth

In addition to internet and apps, KaiOS devices also provide customers with these essential hardware features:

OI

FM radio

- Wi-Fi for internet
- Long battery life

4

Big battery

• FM radio

Bluetooth

KaiStore logo & description Remind customers they can download hundreds of apps from the KaiStore, many of which are free of charge.

KaiStore

Download apps

These templates are available to download at kaiostech.com/partner-resources

Logo

UX


Package design

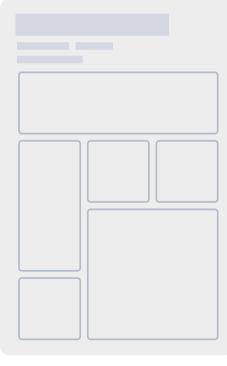
Notes


3. Screen cling

To help you quickly build the screen cling for your KaiOS devices, we offer a set of graphic templates in various size blocks.

Choose suitable blocks for your device and add them to your screen cling artwork.















Logo

UX

Package design

Notes



For exceptions on specific apps or specific markets, please contact KaiOS Support & Product team to get final approval.

KaiOS reserves the right of final interpretation for the content hereinabove.



Stay up-to-date

Follow us on <u>Twitter</u>, <u>Facebook</u>, and <u>LinkedIn</u> to discover what's new and next for KaiOS, smart feature phones, and closing the digital divide.

You can also send in your questions, comments, and ideas to <u>marketing@kaiostech.com</u>.

